

Essential power control expertise

EPack™ Lite-2PH Compact SCR Power Controllers

Benefits

The end user, the machine builder or the system integrator expects the best solutions in terms of performance, ease of use and reliability in order to control the energy delivered to their process.

Eurotherm EPack™ Lite-2PH Compact SCR Power Controllers offer a simplified feature set for fast commissioning without compromise on performance. They provide a high level of quality, accuracy and reliability to the process. The products are a cost-effective solution for the control of 3 phase non variable resistive, primary transformer and short wave infrared loads. The 2 legs control is particularly adapted to the control of balanced loads, directly, or through transformers. Burst firing avoids generation of harmonics and reduces the consumption of reactive power.

- Help maximize yield with accurate and repeatable control
- · Fast integration and commissioning with user display
- Ease of operation and maintenance
- Simplified design reduces stock and spares holding

Unique features

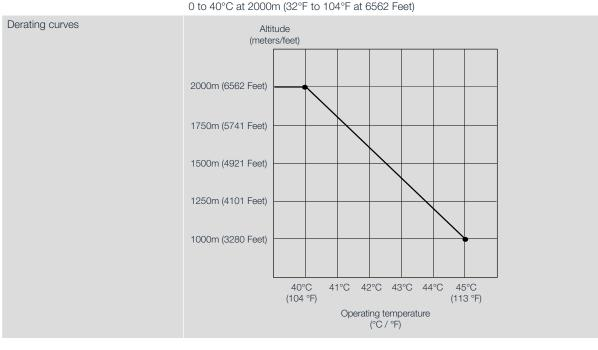
- Large voltage capability from 100V to 500V adjustable in the same variant
- Fast start up with 'Quick Start' or 'Clone Code' features
- Adjustable control mode V² or I² control or open loop
- Wide range of firing modes: variable modulation burst firing, fixed modulation period & logic
- Built-in measurements: current, voltage, impedance and more
- Load fault detection up to 1 element of 6
- SCCR 100kA with fuse



Specifications

General	
Safety specification	IEC / EN60947-4-3:2014
EMC emissions specification	IEC / EN60947-4-3:2014 - Class A product
EMC immunity specification	IEC / EN60947-4-3:2014
Vibration tests	IEC / EN60947-1 annex Q category E
Shock tests	IEC / EN60947-1 annex Q category E
Approvals	
European community	EN60947-4-3:2014: Low-voltage switchgear and controlgear - Part 4-3:Contactors and motor-starters - AC semiconductor controllers and contactors for non-motor loads (identical to IEC60947-4-3:2014)Declaration of Conformity available on request.
US & Canada	UL60947-4-1 CAN/CSA C22.2 NO.60947-4-1-14 Low-Voltage Switchgear and Controlgear - Part 4-1: Contactors and Motor-Starters - Electromechanical Contactors and Motor-Starters - U.L. File N° E86160
Australia	Regulatory Compliance Mark (RCM) to Australian Communication and Media Authority Based on compliance to EN60947-4-3:2014
China	Product not listed in catalog of products subject to China Compulsory Certification (CCC)
Protection	CE: IP10 according to EN60529 UL: open type

Environmental conditions	
Atmosphere	Non-corrosive, non-explosive, non-conductive
Degree of pollution	Degree 2 according to IEC60947-1
Storage temperature	-25°C (-13°F) to 70°C (158°F)
Temperature & Altitude	0 to 45°C at 1000m (32°F to 113°F at 3280 Feet)



Mechanical details	Nechanical details			
Unit	Height	Width	Depth	Weight
16 to 32A	229.5mm / 9.035in	117mm / 4.61in	192mm / 7.56in	2.53 kg / 5.58lb
40 to 63A	229.5mm / 9.035in	117mm / 4.61in	227mm / 8.94in	2.97 kg / 6.55lb
80 to 100A	291mm / 11.5in	160mm / 6.30in	242mm / 9.53in	5.83 kg / 12.85lb
125A	291mm / 11.5in	240mm / 9.45in	242mm / 9.53in	7.94 kg / 17.50lb

Specifications

Fuses		
Current rating	Fuse holder size	
≤25A without MS	10x38mm / 13/32x1-1/2in	88.5x17.5x64.5mm / 3.48x0.69x2.54in
≤25A with MS	14x51mm / 9/16x2in	110.8x26.5x76.5mm / 4.36x1.04x3.01in
32A with or without MS	14x51mm / 9/16x2in	110.8x26.5x76.5mm / 4.36x1.04x3.01in
40A with or without MS	14x51mm / 9/16x2in	110.8x26.5x76.5mm / 4.36x1.04x3.01in
50A with or without MS	22x58mm / 2-9/32in	127.5x35x76.5mm / 5.02x1.38x3.01in
63A with or without MS	22x58mm / 2-9/32in	127.5x35x76.5mm / 5.02x1.38x3.01in
80A with or without MS	27x60mm / 1-1/16x2-3/8in	149.4x40x93.5mm / 5.88x1.57x3.68in
100A with or without MS	27x60mm / 1-1/16x2-3/8in	149.4x40x93.5mm / 5.88x1.57x3.68in
125A with or without MS	27x60mm / 1-1/16x2-3/8in	149.4x40x93.5mm / 5.88x1.57x3.68in

Power	
Nominal current	4 to 125 amps
Nominal voltage	From 100V to 500V +10%/-15%
Accuracy	±2% of full scale from 100V to 500V +10%/-15%
Frequency	47Hz to 63Hz
Short circuit protection	By external supplemental high speed fuses
Rated conditionnal short-circuit current	100kA (coordination type 2)
Utilization categories	

Utilization categories	
AC51	Resistive or slightly inductive load (cos phi>0.8)
AC-55b	Switching of incandescent lamps
AC-56a	Transformer Primary
Heater type	Low/high temperature coefficient: Carbon and SWIR

Control	
Auxillary power supply	100V to 500V +10%/-15% or 24V ac/dc (±20%)
Control setpoint	Analog or Logic input
Analog input signal	
Voltage	Range: 0-5V, 1-5 V, 0-10V or 2-10V Impedance: 140 kOhms typical (0-10V signal)
Current	Range: 0-20mA or 4-20mA Input resistance: 100 Ohms to allow for three units wired in series to be driven from a single controller's analogue output
Resolution	11 bits
Linearity ±0.1% of scale	±0.1% of Scale
Firing mode	Variable Modulation Burst firing (FC1, C16, C64), Fixed modulation period (2 seconds fixed), Logic mode
Control mode	V ² control, I ² control, Open loop with feedforward and Trim modes
Configurable digital inputs	Input 1: enable by default; Input 2: setpoint in logic mode, alarm acknowledgment, 10V supply,
Voltage inputs	PLC compatible inputs type 1 & 2 according to IEC 61131-2 - Active level (high): 11V <vin<30v (low):="" -="" -3v<vin<5v="" 2ma<lin<30ma="" 5v<vin<11v="" 6ma<lin<30ma="" level="" lin<2ma<="" non-active="" or="" td="" with=""></vin<30v>
Contact closure inputs	- Current source: 10mA min; 15mA max - Open contact (non active) resistance: 800 Ohms to ∞ - Closed contact (active) resistance: 0 to 450 Ohms

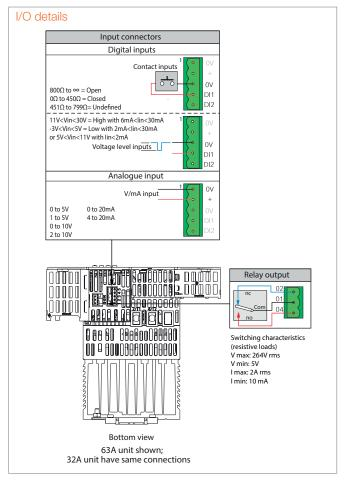
	- Absolute Maximum ±30V or ±25mA
One alarm relay	Changeover relay 2A rms - 264V rms normally energised. (250V rms max for UL). This relay will be de-energised in case of serious alarms: short circuit thyristor, open circuit, fuse blown, missing main, chop off

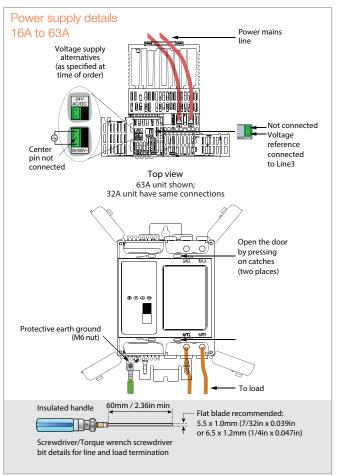
Display	
Technology	TFT
Size	1.4" diagonal (35.56mm)
Messages	Configuration, Monitoring and Diagnostics

Mechanical details

16A to 32A & 40A to 63A I/O connector Relay output Load power (output) 8 8 9 90 98 98 90 98 98 90 117mm / 4.60in Bottom view 290mm / 11.41in 219mm / 8.62in 229.5mm / 9.01in M5 screw 242mm / 9.52in Front View **00** a **900**098900098600 Not connected Power mains Voltage reference Auxiliary connected power supply to line 3 Top view 185mm / 7.28in (16-32A) 220mm / 8.66in (40-63A) 66 mm Protective earth ground (M6) 192mm / 7.55in (16-32A) 227mm / 8.93in (40-63A) Right-hand face view

Connector details (pinout)

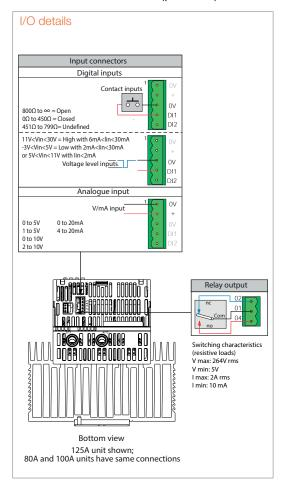


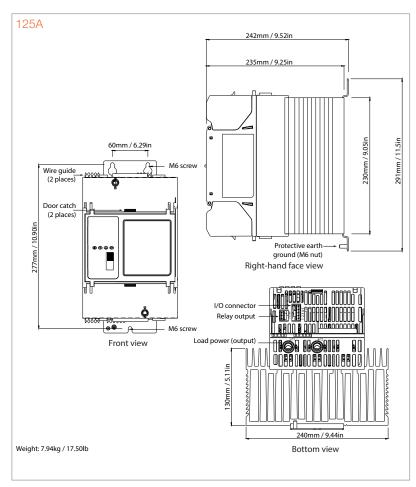


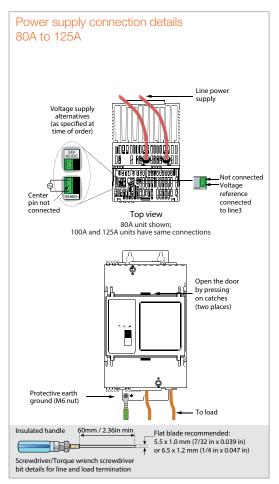
Mechanical details

80A to 100A 160mm / 6.29in Poxer mains line 01002 14021111 Auxiliary power supply Wire guide (2 places) M6 screw Top view Door catch (2 places) 242mm / 9.52in 235mm / 9.25in M6 screw Front view Protective earth ground (M6 nut) Weight: 5.83kg / 12.85lb Right-hand face view

Connector details (pinout)







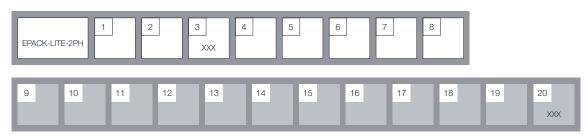
Order codes

The EPack Lite power controller is ordered using a short code for the chargeable options and an extended option configuration code for commissioning.


If the extended code is not used, the software configuration is completed using a quick start procedure.

Current rating of EPack Lite controllers may be upgraded at any time using a software key order code.


Product coding







5 Warranty



Software upgrade options



Eurotherm Faraday Close, Worthing, West Sussex, BN13 3PL United Kingdom Phone: + 44 (0)1903 268500

www.eurotherm.com

Contact your local sales representative



Document Number HA033175 Issue 5

Watlow, Eurotherm, EurothermSuite, EFit, EPack, EPower, Eycon, Chessell, Mini8, nanodac, piccolo and versadac are trademarks and property of Watlow its subsidiaries and affiliated companies. All other trademarks are the property of their respective owners.

